DATA SHEET

NEMA BELL HOUSING AND FLEXIBLE COUPLING



Bell Housing Models: 76056.3CP, 76056.3FR, 76056.5CP,

56C / 145TC **76056.5FR, 76056.7CP**

Bell Housing Models: 76184.3CP, 76184.3FR, 76184.5CP,

^{182/184TC} **76184.5FR, 76184.7CP, 76184.7FR**

Bell Housing Models: 76215.3CP, 76215.3FR, 76215.5CP,

^{213/215TC} **76215.5FR, 76215.7CP, 76215.7FR**

Bell Housing Models: 76256.5CP, 76256.7CP, 76256.7FR

254/256TC

Bell Housing Models: 76286.7

284/286TC


76286.7CP, 76286.7FR

Flexible Coupling

Models:

8210, 8215, 8217, 8218, 8220, 8225, 8230, 8260, 8261, 8270, 8275, 8370, 8375, 8380,

8389



Model 5CP2150W Shown
Bell housing, flexible coupling assembly shown with electric motor.
Pump and motor sold separately.

FEATURES

- · Eliminates belt selection, sizing and adjusting.
- Compact direct mounting feature reduces space required for belts or gearbox drive assemblies.
- Insulates against heat transfer.
- Special urethane flexible spyder designed for extended life with high- temperature and high RPM.
- Complete assembled units from Cat Pumps include pump, shaft protector, bell housing, flange adapter, flexible coupler, mounting hardware and motor.
- Designed to fit 3CP, 3 Frame, 5CP, 5 Frame, 7CP and 7 Frame pumps.

PARTS LIST

Bell Housing Assemblies

Pump Series	Models	Motor Frame	Bell Housing Assemblies
		56C – 145TC	76056.3CP
3CP Series	All 3CP Models	182/184TC	76184.3CP
Jenes		213/215TC	76215.3CP
		56C – 145TC	76056.3FR
3FR Series	230, 231, 237, 240, 241,	182/184TC	76184.3FR
Jenes	217,270,271,277	213/215TC	76215.3FR
		56C – 145TC	76056.5CP
5CP	All ECD Mardala	182/184TC	76184.5CP
Series	All 5CP Models	Frame 56C – 145TC 182/184TC 213/215TC 56C – 145TC 182/184TC 213/215TC 56C – 145TC 182/184TC 213/215TC 254/256TC 56C – 145TC 182/184TC 213/215TC 254/256TC 56C – 145TC 182/184TC 213/215TC 254/256TC 182/184TC 213/215TC 254/256TC 284/286TC 182/184TC 213/215TC 254/256TC 284/286TC	76215.5CP
	_	254/256TC	76256.5CP
		56C – 145TC	76056.5FR
5FR Series	30, 340, 341, 347, 350, 351, 357	182/184TC	76184.5FR
Jenes	351,357 =	213/215TC	76215.5FR
		56C – 145TC	76056.7CP
		56C – 145TC 182/184TC 213/215TC 56C – 145TC 182/184TC 213/215TC 56C – 145TC 182/184TC 213/215TC 254/256TC 56C – 145TC 182/184TC 213/215TC 56C – 145TC 182/184TC 213/215TC 254/256TC 284/286TC 182/184TC 213/215TC 254/256TC 284/286TC 182/184TC 213/215TC 254/256TC	76184.7CP
7CP Series	All 7CP Models	213/215TC	76215.7CP
Jenes	_	254/256TC	76256.7CP
	_	284/286TC	76286.7CP
		182/184TC	76184.7FR
7FR		213/215TC	76215.7FR
Series	56 – 60, 700 – 760, 781 – 786 –	254/256TC	76256.7FR
	_	284/286TC	76286.7FR





Flexible Coupler Assemblies

Pump Series	Motor Frame	Flex Coupler Assemblies	Shaft to Shaft	Torque Rating (ft-lbs)
	56C	8215	16.5mm x ⁵ /8"	27
	145TC	8210	16.5mm x ⁷ / ₈ "	27
3CP & 3FR	182/184TC	8220	16.5mm x 1 1/8"	27
	182/184TC	8225	16.5mm x 1 1/8"	74
	213/215TC	8270	16.5mm x 1 3/8"	92
	56C	8261	20mm x ⁵ /8"	74
	145TC	8260	20mm x 7/8"	74
5CP & 5FR	182/184TC	8230	20mm x 1 1/8"	74
	213/215TC	8275	20mm x 1 3/8"	92
	254/256TC	8217	20mm x 1 5/8"	150
	56C – 145TC	8218	24mm x ⁵ /8"	74
	182/184TC	8370	24mm x 1 1/8"	74
7CP & 7FR	213/215TC	8375	24mm x 1 3/8"	74
	254/256TC	8380	24mm x 1 5/8"	150
	284/286TC	8389	24mm x 1 7/8"	150



PARTS LIST

Flexible Coupler Models Assemblies

8215	8210	8218	8220	8225	8270	8261	8260	8230	8275	8217	8370	8375	8380	8389
56C	145TC	56C	182/ 184TC	182/ 184TC	213/ 215TC	56C	145TC	182/ 184TC	213/ 215TC	254/ 256TC	182/ 184TC	213/ 215TC	254/ 256TC	284/ 286TC
M16.5 to 5/8"	M16.5 to 7/8"	M24 to 5/8"	M16.5 to 1 1/8"	M16.5 to 1 1/8"	M16.5 to 1 ³ /8"	M20 to 5/8"	M20 to 7/8"	M20 to 1 1/8"	M20 to 1 ³ /8"	M20 to 1 ⁵ /8"	M24 to 1 1/8"	M24 to 1 ³ /8"	M24 to 1 ⁵ /8"	M24 to 1 78"
38283	38289	38295	38285	38286	38292	38295	38293	38286	38292	31543	31528	31533	31543	996698
38284	38284	38291	38284	38290	38290	38287	38287	38287	38287	999617	31519	31519	31538	31538
5	5	8	5	5	5	6	6	6	6	6	8	8	8	8
30047	30047	30067	30047	30047	30047	30057	30057	30057	30057	30057	30067	30067	30067	30067
34406	34406	34410	34406	34410	991903	34410	34410	34410	991903	31544	34410	34410	31544	31544
Purple	Purple	Purple	Purple	Purple	Green	Purple	Purple	Purple	Green	Purple	Purple	Purple	Purple	Purple
	56C M16.5 to 5/6" 38283 38284 5 30047 34406	56C 145TC M16.5 to	56C 145TC 56C M16.5 to 5/6" M16.5 to 5/6" M24 to 5/6" 38283 38289 38295 38284 38284 38291 5 5 8 30047 30047 30067 34406 34406 34410	56C 145TC 56C 182/184TC M16.5 to 5/6" M16.5 to 7/6" M24 to 11/6" M16.5 to 11/6" 38283 38289 38295 38285 38284 38284 38291 38284 5 5 8 5 30047 30047 30067 30047 34406 34406 34410 34406	56C 145TC 56C 182/184TC 182/184TC M16.5 to 5/6" M16.5 to 7/6" M24 to 11/6" M16.5 to 11/6" M16.5 to 11/6" 38283 38289 38295 38285 38286 38284 38284 38291 38284 38290 5 5 8 5 5 30047 30047 30047 30047 30047 34406 34406 34410 34406 34410	56C 145TC 56C 182/184TC 182/184TC 213/215TC M16.5 to 5/6" M24 to 5/6" M16.5 to 11/6" M16.5	56C 145TC 56C 182/184TC 182/184TC 213/215TC 56C M16.5 to 5/6" M24 to 5/6" M16.5 to 11/8" M16.5 to 11/8" M16.5 to 11/8" M16.5 to 13/8" M20 to 5/8" 38283 38289 38295 38285 38286 38292 38295 38284 38284 38291 38284 38290 38290 38287 5 5 5 5 6 30047 30047 30047 30047 30047 30047 30047 30047 30047 30410 34410 991903 34410	56C 145TC 56C 182/184TC 182/184TC 213/215TC 56C 145TC M16.5 to 5/6" M16.5 to 5/6" M16.5 to 11/6" M16.5 to 11/6" M16.5 to 11/6" M16.5 to 13/6" M20 to 5/6" M20 to 5/6" M20 to 5/6" M20 to 13/6" M20 to 5/6" M20 to 5/6" M20 to 5/6" M20 to 13/6" M20 to 13/	56C 145TC 56C 182/184TC 182/184TC 213/215TC 56C 145TC 182/184TC M16.5 to 5/6" M16.5 to 5/6" M24 to 5/6" M16.5 to 11/6" M16.5 to 11/6" M16.5 to 13/6" M20 to 5/6" M20 to 1/6" M20 t	56C 145TC 56C 182/184TC 182/184TC 213/215TC 56C 145TC 182/184TC 213/215TC M16.5 to 5/6" M16.5 to 7/6" M24 to 5/6" M16.5 to 11/6" M16.5 to 11/6" M16.5 to 11/6" M20 to 13/6" M20 to 11/6" M20 to 11/6"<	56C 145TC 56C 182/184TC 182/184TC 213/215TC 56C 145TC 182/184TC 213/25TC 254/256TC M16.5 to 5/6" M16.5 to 5/6" M24 to 5/6" M16.5 to 11/6" M16.5 to 11/6" M16.5 to 11/6" M20 to 15/6" M20 to 11/6" M20 to 11/6"	56C 145TC 56C 182/184TC 182/184TC 213/215TC 56C 145TC 182/184TC 213/215TC 254/215TC 182/215TC 256TC 184TC 182/215TC 256TC 184TC 182/215TC 256TC 184TC 184TC 184TC 215TC 256TC 184TC 184TC 184TC 215TC 256TC 184TC 184TC 184TC 215TC 256TC 184TC 184TC 184TC 213/215TC 256TC 184TC 184TC 184TC 213/215TC 256TC 184TC 184TC 184TC 213/215TC 256TC 184TC 184TC 184TC 184TC 184TC 213/215TC 256TC 184TC 184TC <th< td=""><td>56C 145TC 56C 182/184TC 182/184TC 213/215TC 56C 145TC 182/184TC 213/215TC 254/215TC 182/215TC 213/215TC 254/215TC 182/215TC 213/215TC 213/215TC 213/215TC 256TC 184TC 213/215TC 256TC 184TC<!--</td--><td>56C 145TC 56C 182/184TC 182/2 213/215TC 56C 145TC 182/184TC 213/2 254/215TC 254/2 215TC 256TC 145TC 182/184TC 213/2 254/2 256TC 256TC 213/2 254/2 256TC 256TC 256TC 213/2 254/2 256TC 256TC</td></td></th<>	56C 145TC 56C 182/184TC 182/184TC 213/215TC 56C 145TC 182/184TC 213/215TC 254/215TC 182/215TC 213/215TC 254/215TC 182/215TC 213/215TC 213/215TC 213/215TC 256TC 184TC 213/215TC 256TC 184TC </td <td>56C 145TC 56C 182/184TC 182/2 213/215TC 56C 145TC 182/184TC 213/2 254/215TC 254/2 215TC 256TC 145TC 182/184TC 213/2 254/2 256TC 256TC 213/2 254/2 256TC 256TC 256TC 213/2 254/2 256TC 256TC</td>	56C 145TC 56C 182/184TC 182/2 213/215TC 56C 145TC 182/184TC 213/2 254/215TC 254/2 215TC 256TC 145TC 182/184TC 213/2 254/2 256TC 256TC 213/2 254/2 256TC 256TC 256TC 213/2 254/2 256TC 256TC

INSTALLATION

Bell Housing and Flexible Coupler

- Separate the parts which are included in the bell housing assembly package and/or flexible coupler assembly package. Both assemblies are offered in separate kits to cover the various torque ratings and pump models.
- Remove bearing case screws from extended shaft side of pump and discard screws. New screws are supplied in bell housing assembly.
- **Note:** When mounting bell housing to 7 or 8 frame plunger pump, ensure all eight (8) holes are tapped, and the bearing race, o-ring and oil seal are removed from the cover and transferred to the new bearing cover. See Tech Bulletin 121 for more information.
- 3. Slip the bell housing over the pump shaft with the Cat Pumps logo facing up.
- Install conical lock washers. Apply Loctite® 242® to the threads
 of the screws provided in the assembly and torque to 50 in-lbs 5.4 N-m
 for M6 screws and 115 in-lbs, 13 N-m for M8 screws in alternating rotation.
- 5. Apply a light film of antiseize lubricant to pump shaft.
- 6. Separate M16.5, M20 or M24 half of the flexible coupling and slide onto the pump shaft.

 Seat completely against the step on crankshaft.

 Key way is cut with angle Key is round one end,
- 7. Install key into pump shaft with curved end up and towards pump.
- 8.* Insert 3mm allen wrench into each set screw and torque to 125-150 in-lbs, 15 N-m.

- 9. Slide 5/8", 7/8", 1 1/8", 1 3/8", 1 5/8" or 1 7/8" half of flexible coupling containing spyder onto motor shaft.
- Install motor key (supplied with motor) into motor shaft keyway and apply antiseize lubricant to shaft.
- 11. Mount pump with coupling half onto motor shaft with coupling half, lining up the two halves. Apply Loctite® 242® to threaded area of the bolts, slip lockwashers onto bolts and thread through flange into motor. Torque to 110 in-lbs, 12 N-m for 1/2".
- 12. To secure flexible coupling with set screw, insert screwdriver into the bell housing and press flexible coupling towards pump. NOTE: Flexible coupler halves should not contact each other. Ensure there is a small gap between coupler halves.
- 13. Rotate motor shaft so set screws are lined-up with bell housing opening. NOTE: One set screw located at keyway and second at 90° from keyway.
- 14.* Insert 3mm allen wrench into each set screw and torque to 125-150 in-lbs, 15-19 Nm.
- * Note: Flexible Couplings that fit the 7CP and 7FR plunger pumps do not have set screws, but a cross clamp socket head screw (6 mm Allen). Torque to 25 ft-lbs, 34 N-m.

Loctite and 242 are registered trademarks of the Henkel Corporation.

Torque Specifications Chart

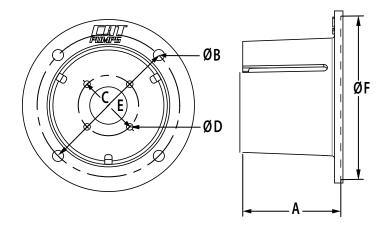
Screw	Size	Tool	in-lbs	ft-lbs	N-m
Bell Housing to Pump	M6	M4 Allen	50	4.2	5.4
Bell Housing to Pump	M8	M5 Allen	115	9.6	13
Bell Housing to Motor	3/8"	9/16" Hex Wrench	110	9.2	12
Bell Housing to Motor	1/2"	3/4" Hex Wrench	300	25	34
Flex Coupler (Set Screws)	M4	M3 Allen	125 –150	10.4 – 12.5	15
Flex Coupler (7CP/7FR)	M8	M6 Allen	300	25	34

square the other

DIMENSIONAL DRAWINGS

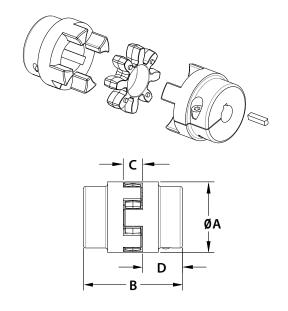
Bell Housing Assemblies

MODEL	ØD	E (BC)	QTY	ØB	C (BC)	QTY	Α	ØF
76056.3CP	.252"	2.992"	4	.438"	5.875"	4	4.145"	4.500"
76056.3FR	.252"	2.520"	4	.438"	5.875"	4	4.145"	4.500"
76056.5CP	.335"	3.071"	4	.438"	5.875"	4	4.145"	4.500"
76056.5FR	.252"	2.953"	4	.438"	5.875"	4	4.145"	4.500"
76056.7CP	.252"	3.220"	8	.438"	5.875"	4	4.145"	4.500"
76184.3CP	.252"	2.992"	4	.565"	7.250"	4	5.000"	8.500"
76184.3FR	.252"	2.520"	4	.565"	7.250"	4	5.000"	8.500"
76184.5CP	.335"	3.071"	4	.565"	7.250"	4	5.000"	8.500"
76184.5FR	.252"	2.953"	4	.565"	7.250"	4	5.000"	8.500"
76184.7CP	.335"	3.858"	8	.565"	7.250"	4	5.000"	8.500"
76184.7FR	.252"	3.780"	8	.565"	7.250"	4	5.000"	8.500"
76215.3CP	.252"	2.992"	4	.565"	7.250"	4	5.925"	8.500"
76215.3FR	.252"	2.520"	4	.565"	7.250"	4	5.925"	8.500"
76215.5CP	.335"	3.071"	4	.565"	7.250"	4	5.925"	8.500"
76215.5FR	.252"	2.953"	4	.565"	7.250"	4	5.925"	8.500"
76215.7CP	.335"	3.858"	8	.565"	7.250"	4	5.925"	8.500"
76215.7FR	.252"	3.780"	8	.565"	7.250"	4	5.925"	8.500"
76256.5CP	.335"	3.071"	4	.565"	7.250"	4	6.925"	8.500"
76256.7CP	.335"	3.858"	8	.565"	7.250"	4	6.925"	8.500"
76256.7FR	.252"	3.780"	8	.565"	7.250"	4	7.155"	8.500"
76286.7CP	.335"	3.858"	8	.565"	9.000"	4	7.875"	10.500"
76286.7FR	.252"	3.780"	8	.565"	9.000"	4	8.105"	10.500"



Flexible Coupling Assemblies

MODEL	Ø A	В	С	D
MODEL	νA			
8210	2.17"	3.04"	.68"	1.18"
8215	2.17"	3.04"	.68"	1.18"
8218	2.56"	3.53"	.77"	1.38"
8220	2.17"	3.04"	.68"	1.18"
8225	2.56"	3.53"	.77"	1.38"
8230	2.56"	3.53"	.77"	1.38"
8260	2.56"	3.53"	.77"	1.38"
8261	2.56"	3.53"	.77"	1.38"
8270	2.56"	3.53"	.77"	1.38"
8275	2.56"	3.53"	.77"	1.38"
8370	2.56"	3.53"	.77"	1.38"
8375	2.56"	3.53"	.77"	1.38"
8217	3.15"	4.41"	.86"	1.77"
8380	3.15"	4.41"	.86"	1.77"
8389	3.15"	4.41"	.86"	1.77"



△ CAUTIONS AND WARNINGS

All high-pressure systems require a primary pressure regulating device (i.e. regulator, unloader) and a secondary pressure relief device (i.e. pop-off valve, relief valve). Failure to install such relief devices could result in personal injury or damage to pump or property. Cat Pumps does not assume any liability or responsibility for the operation of a customer's high-pressure system.

Read all CAUTIONS and WARNINGS before commencing service or operation of any high-pressure system. The CAUTIONS and WARNINGS are included in each Service Manual and with each Accessory Data sheet. CAUTIONS and WARNINGS can also be viewed online at www.catpumps.com/dynamic-literature/cautions-and-warnings or can be requested directly from Cat Pumps.

WARRANTY

View the Limited Warranty on-line at www.catpumps.com/literature/cat-pumps-limited-warranty