DATA SHEET 7 FRAME PLUNGER PUMPS



Brass Model: **70** Gearbox Model: **70G1**



U.S. Measure	Metric Measure		
4.5 gpm	17 lpm		
100 to 5000 psi	7 to 345 bar		
1700 rpm	1700 rpm		
3465 rpm	3465 rpm		
Flooded to 60 psi	Flooded to 4 bar		
0.551″	14 mm		
0.945″	24 mm		
160° F	71°C		
inlet conditions and elasto	mer recommendations.		
25 oz.	0.751		
1/2" NPT(F)	1/2" NPT(F)		
3/8" NPT(F)	3/8" NPT(F)		
0.945″	24 mm		
36.2 lbs.	16.4 kg		
14.21 x 9.21 x 6.69"	361 x 234 x 170 mm		
14.21 x 10.75 x 8.19"	361 x 273 x 208 mm		
	4.5 gpm 100 to 5000 psi 1700 rpm 3465 rpm Flooded to 60 psi 0.551" 0.945" 160° F nlet conditions and elastor 25 oz. 1/2" NPT(F) 3/8" NPT(F) 0.945" 36.2 lbs. 14.21 x 9.21 x 6.69"		

See Gearbox Data Sheet for additional information.

ELECTRIC HORSEPOWER REQUIREMENTS

		PRESSURE				MOTOR PULLEY SIZE		
FLO	WC	psi	psi	psi	psi	Using 1725 RPM Mot & Std. Pump Pulley O		
		3000	3500	4000	5000			T uney O.D.
gpm	lpm	bar 207	bar 241	bar 275	bar 345	RPM		Pulley O.D.
4.0	15	8.2	9.6	11.0	13.7	1511		8.5
4.5	17	9.3	10.8	12.3	15.4	1700		9.5
4.5	4.5 17 Consult Engine Manufacturer			urer	1700 Gea		Gearbox	
DETERMINING				Rated gpm			"Des	ired" gpm
THE PUMP R.P.M.				Rated rpm				sired" rpm
DETERMINING				gpm x psi			Electric Brake	
THE REQUIRED H.P.			_	1460			H. P. Required	
DETERMINING			Мс	Motor Pulley O.D.			Pump Pulley O.D.	
MOTOR PULLEY SIZE				Pump rpm			Mo	otor rpm

See complete Drive Packages [Inclds: Pulleys, Belts, Hubs, Key] Tech Bulletin 003. Refer to pump **Service Manual** for repair procedure and additional technical information.

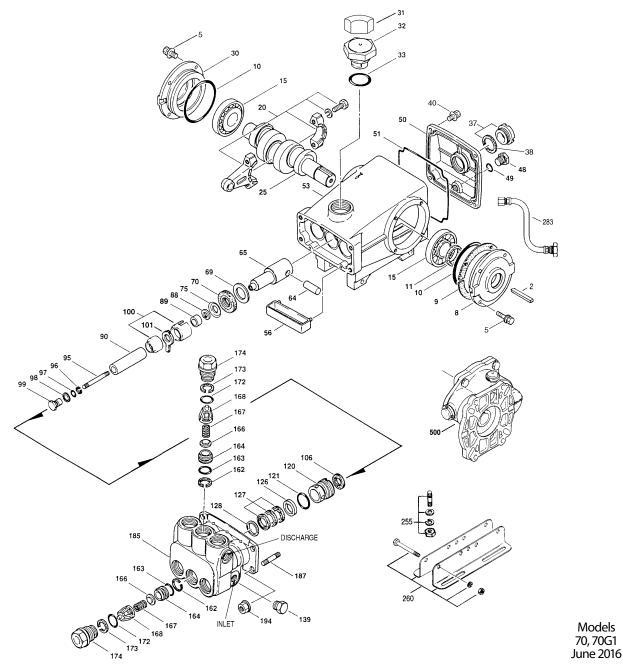
FEATURES

- Triplex design delivers high efficiency and low pulsation.
- Durable V-Packings are lubricated and cooled by the liquid being pumped.
- Pre-set Lo-Pressure Seals provide secondary protection against external leaks and require no packing adjustment.
- Special high-density, polished, concentric plungers provide a true wear surface and extended seal life.

PARTS LIST

	040 7		PARISLISI	
ІТЕМ	PART NUMBER	MATL	DESCRIPTION	QTY
2	30067	STL	Key (M8x7.5x25)	
5	125824	STCP R	Screw, HHC Sems (M6x16)	8
3	43466	AL	Cover, Bearing	1
)	815280	FBR	Shim, Split, 2 Pc.	1
0	12393	NBR	O-Ring, Bearing Cover	2
1	43222	NBR	Seal, Oil, Crankshaft - 70D	1
15	43221	STL	Bearing, Roller	2
20	48863	TNM	Rod, Connecting [6/02]	3
25	119234	FCM	Crankshaft, Single End	1
	46554	FCM	Crankshaft, Single End (Gearbox Only)	1
30	44967	AL	Cover, Blind Bearing	1
31	828710	-	Protector, Oil Cap w/Foam Gasket	1
32	44666 14177	RTP	Cap, Oil Filler, Domed O-Ring, Oil Filler Cap - 70D	1
33 37	92241	NBR	Gauge, Oil, Bubble w/Gasket - 80D	<u> </u>
37 38	44428	 NBR	Gasket, Flat, Oil Gauge - 80D	1
40	126541	STCP R	Screw, HHC Sems (M6x20)	4
48	25625	STCP	Plug, Drain (1/4"x19BSP)	1
19	23170	NBR	O-Ring, Drain Plug - 70D	1
50	127701	AL	Cover, Rear	1
51	44836	NBR	O-Ring, Rear Cover - 70D	1
53	127698	AL	Crankcase w/Guide Pins	1
56	43240	POP	Pan, Oil	1
64	43237	CM	Pin, Crosshead	3
65	48913	SHS	Rod, Plunger, Short [5/02]	3
69	126589	STCP R	Washer, Oil Seal	3
70	43228	NBR	Seal, Oil, Crankcase	3
75	43328	S	Slinger, Barrier	3
88	45697	<u>S</u>	Washer, Keyhole (M18x10)	3
89	46556	BB	Spacer	3
90	45890 126559	CC STCP R	Plunger (M14x72) Stud, Plunger Retainer (M6x70)	3
95 96	43235	PTFE	Back-up-Ring, Plunger Retainer	3
90 97	17399	NBR	O-Ring, Plunger Retainer - 80D	3
,	14160	FPM	O-Ring, Plunger Retainer - 80D	3
98	45891	CU	Gasket, Plunger Retainer	3
99	46504	S	Retainer, Plunger (M6)	3
100	45689	PVDF	Retainer, Seal, 2-Pc (See Tech Bulletin 105)	3
101	43571	_	Wick, Long Tab	3
106	45188	NBR	Seal, LPS w/S-Spg	3
	701790	SFTA	Seal, LPS w/NIH-Spg	3
120	46566	BB	Case, Seal	3
121	20285	NBR	O-Ring, Seal Case - 70D	3
	11693	FPM	O-Ring, Seal Case	3
126	45896	BB	Adapter, Female	3
127	45895	SNG	V-Packing	9
	704666	ST4	V-Packing	9
170	701791 46567	SFTA BB	V-Packing Assy (Incld: V/P, FA-D, MA-BB) Adapter, Male	3
128 139	43448	BB	Plug, Inlet Manifold (1/2" NPTM)	
162	20937	PTFE	Back-up-Ring, Spiral, Seat	6
163	17547	NBR	O-Ring, Seat - 85D	6
	11685	FPM	O-Ring, Seat - 85D	6
164	46560	S	Seat	6
166	46562	S	Valve	6
167	43750	S	Spring	6
168	44565	PVDF	Retainer, Spring	6
172	145952	NBR	O-Ring, Valve Plug -70D	6
	31932	FPM	O-Ring, Valve Plug -75D	6
173	46692	PTFE	Back-up-Ring, Spiral, Valve Plug	6
174	46581	BB	Plug, Valve, Extended	6
185	46558	FBB	Head, Manifold (M10)	11
187	46868	S	Stud, Manifold (M10x35)	4
194	126567	STCP R	Nut, Flanged (M10)	4
255	30243	STZP	Mount, Direct	1
260	30645	STZPR	Assy, Angle Rail A	1
265	30611 30660	STZPR	Assy, Angle Rail B Mount Assy (Inclus: 30645, 33000, 30306, 43356, 30067)	1
265 269	30000	 F	Mount Assy (Inclds: 30645, 33000, 30206, 43256, 30067) Pulley (10") AB [See Tech Bulletin 003]	1
-02	30200	STL	Hub (M24), H Series [See Tech Bulletin 003]	

EXPLODED VIEW



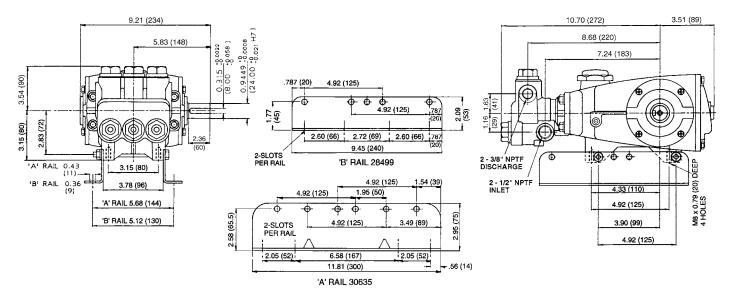
	PART			
ITEM	NUMBER	MATL	DESCRIPTION	QTY
283	34334	_	Kit, Oil Drain (3/8"x 24") (See individual Data Sheet)	1
	76334	_	Kit, Oil Indicator (3/8″x 24″) (See individual Data Sheet)	1
299	814840	FBB	Head, Complete	1
300	33799	NBR	Kit, Seal (Inclds: 97,101,106,121,127)	1
	31799	FPM	Kit, Seal (Inclds: 97,101,106,121,127)	1
310	33822	NBR	Kit, Valve (Inclds: 162,163,164,166,167,168,172,173)	2
	31722	FPM	Kit, Valve (Inclds: 162,163,164,166,167,168,172,173)	2
350	30696	STZP	Pliers, Reverse	1
351	43257	STZP	Tool, Seal Case Removal	1
352	44050	STZP	Tool, Oil Gauge Removal	1
500	8071	_	Gearbox, 1" (See 8051-8078 Data Sheet)	1
_	6107	_	Oil, Bottle (21 oz.) ISO 68 Hydraulic (Fill to specified crankcase capacity prior to start-up)	1

Models


70, 70G1

Bold Part Numbers are unique to a particular pump model. Italics are optional items. [] Date of latest production change. R Components comply with RoHS Directive.

Refer to Tech Bulletins 002, 003, 024, 033, 051, 054, 061, 064, 067, 074, 083 and 105 for additional information. MATERIAL CODES (Not Part of Part Number): AL=Aluminum BB=Brass CC=Ceramic CM=Chrome-Moly CU=Copper F=Cast Iron FBB=Forged Brass FBR=Fiber FCM=Forged Chrome-moly FPM=Fluorocarbon NBR=Medium Nitrile (Buna-N) POP=Polypropylene PTFE=Pure Polytetrafluoroethylene PVDF=Polyvinylidene Fluoride RTP=Reinforced Composite S=304SS SFTA=Special Blend PTFE Tan SHS=304SS/High Strength SNG=Special Blend (Buna) ST4=Special PTFE 4 STL=Steel STCP=Steel/Chrome Plated STZP=Steel/Zinc Plated TNM-Special High Strength



Models 70, 70G1



- 1 Special concentric, high-density, polished, solid ceramic **plungers** provide a true wear surface and extended seal life.
- 2 Manifolds are a high tensile strength forged brass for long term, continuous duty.
- **3** 100% wet **seal** design adds to service life by allowing pumped liquids to cool and lubricate on both sides.
- 4 Stainless steel **valves**, **seats and springs** provide corrosion-resistance, ultimate seating and extended life.
- 5 Specially formulated, Cat Pump exclusive,
 V-Packings offer unmatched performance and seal life.

${\rm \ensuremath{\Delta}}$ CAUTIONS AND WARNINGS

All High Pressure Systems require a primary pressure regulating device (i.e. regulator, unloader) and a secondary pressure relief device (i.e. pop-off valve, relief valve). Failure to install such relief devices could result in personal injury or damage to pump or property. Cat Pumps does not assume any liability or responsibility for the operation of a customer's high pressure system.

Read all CAUTIONS and WARNINGS before commencing service or operation of any high pressure system. The CAUTIONS and WARNINGS are included in each service manual and with each Accessory Data sheet. CAUTIONS and WARNINGS can also be viewed online at www.catpumps.com/cautions-warnings or can be requested directly from Cat Pumps.

1

WARRANTY

View the Limited Warranty on-line at www.catpumps.com/warranty.



CAT PUMPS

1681 - 94TH LANE N.E. MINNEAPOLIS, MN 55449-4324 PHONE (763) 780-5440 — FAX (763) 780-2958 e-mail: techsupport@catpumps.com www.catpumps.com